



# GET ALL ELECTRICAL PROPERTY OF THE PROPERTY OF

# LIQUID FLAME SYSTEM

This all new state of the art liquid flame system is designed especially for and together with the biggest sfx companies in the world. The goal was to design a safe liquid flame system powered by a pump that will overtake the old nitrogen systems!

It's built modular so different types of heads can be connected. The system is so powerful that it can power 2 HELLFIRE heads (massive 15m flames) flames, 2 FIRESTORM heads (5 finger heads) or 16 FLAMEBLAZER heads. All intelligence is inside the pump station as well as an integrated safety circuit to be controlled with the new SFX SAFETY ARM SYSTEM. Get ready for this, beacuse the blaze has started!



# FIRE POWER.

# LIQUID FLAME PUMP STATION

The pump station is the heart of the system from where you install and connect the heads, configure firing and safety channels and manage fuel. The pump station is equipped with a powerful internal pump and two ½" outputs to connect multiple heads. It contains a 100L internal stainless steel tank which can be refilled automatically by using the refill pump.

### **SPECIFICATIONS**

Tank level measurement

**Power connector** PowerCON 32A Single Phase (Neutrik true1)

Tank capacity 100

Yes, digital and mechanical

**Connection** 2x high flow ½" outlets for multiple heads

**Supply valve** 1 each output (smart isolation)

Fuel Isopar / IPA

Fuel filtrationMultiple stainless steel internal filtersInternal pipeworkStainless steel with automatic leak detection

**Pressurisation** Rapid charging high-flow internal pump with automatic system depressurization.

O pressure to fully armed in <3 seconds.

**Tank filling** Manual via integrated fill cap, automatic via external filling pump system.

Tank drainingYes, manual and powered

**Dry run protection** Yes

Safety shutoff Works with SFX Safety Arm System for remote operator

Control inputs DMX, RDM, DMX over ARM, ARM input
Assignment of dmx channels Yes control and enable channels can be assigned

Dimensions (LxWxH) 60x80x96cm





MAG:CFX<sup>®</sup>

# UNLEASH THE FURY.

## **HELLFIRE**

The HELLFIRE head is the most brutal, hard-hitting flame head out there that blows flames up to 15m!! Oh and it's safe as hell as well. The HELLFIRE is equipped with quad ignition, full of safety feautures and it is extremely fast responding to fire exactly on the drop. You can run 2 HELLFIRE heads from the pump station.

### **SPECIFICATIONS**

Flame height Up to 151

**Quick connectors** Flat-faced type for easy cleaning and locking ring

Fuel filtration Yes, internal filter
Fuel management Internal accumulator
Visual warning Heartbeat FX LED
Mounting M10 inserts
Power connector Neutrik True1
Dimensions (LxWxH) 30x30x31cm





# HIGH FIVE

# **FIRESTORM**

The FIRESTORM is a 5 finger flame head that blows flames in 5 different angles. You can fire them individually or all at the same time. The FIRESTORM comes standard with an L nozzle for 10m flames. The nozzles can be exchanged for M or S nozzles for 8m or 6m flames as well for smaller stages. You can run 2 FIRESTORM heads from the pump station.





### **SPECIFICATIONS**

**Quick connectors** 

Flame height 10m (L nozzle) 8m (M nozzle)

6m (S nozzle)

Flat-faced type for easy cleaning and locking ring

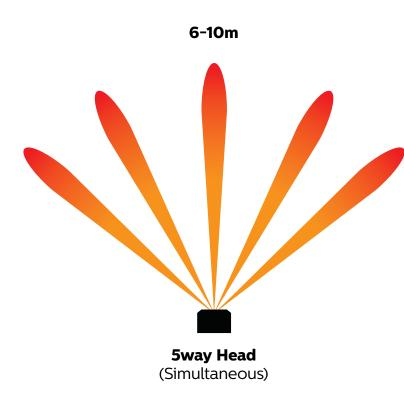
Yes internal filter

Heartbeat FX LED Visual warning

M10 inlets


Power connector Neutrik True1

30x50x25cm (indication) Dimensions (LxWxH)









# FEELTHE HEAT

## FLAMEBLAZER HEAD

Save space on stage and time refilling with the compact FLAMEBLAZER HEAD! A small version of the FLAMEBLAZER® that is supplied by the Liquid Pump Station for maximum firepower! This compact flame heads blow flames of 10m (L-nozzle), 8m (M-nozzle) or 6m (S-nozzle) flames. 16 Flameblazer heads can be connected to the pump station. The perfect solution for festivals where you can not easily replace fluid cans.

### **SPECIFICATIONS**

Flame height

10m (L nozzle) 8m (M nozzle)

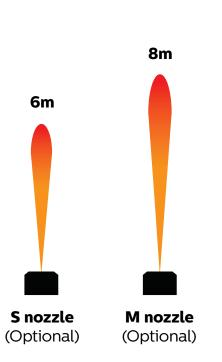
6m (S nozzle)

**Quick connectors** 

Flat-faced type for easy cleaning and locking ring Yes, internal filter Heartbeat FX LED

Visual warning
Mounting
Power connector
Dimensions (LxWxH)

M10 inlets
Neutrik True1
25x30x20cm



L nozzle

(Standard)







MAC:CFX®



